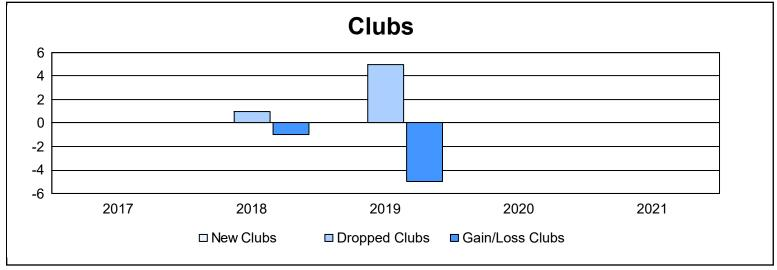
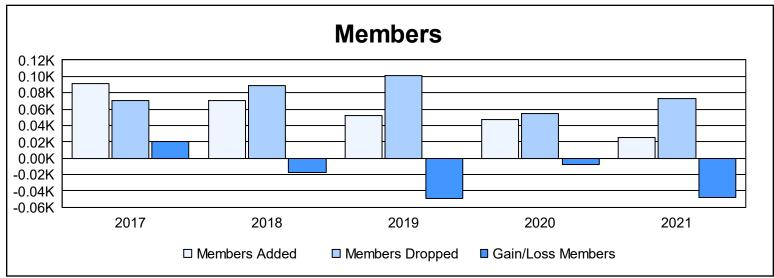
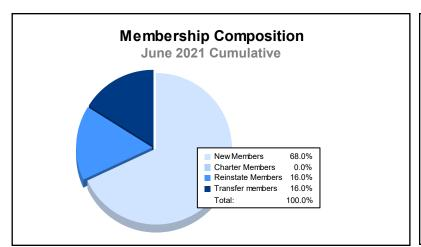
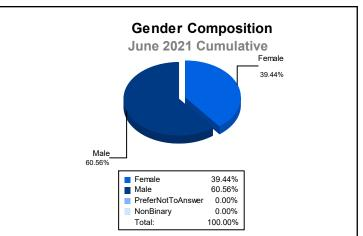
District 6 SE As of June 2021 Cumulative

Year	New Clubs	Dropped Clubs	Gain/ Loss Clubs	New Members	Charter Members	Reinstate Members	Transfer Members	Total Member Added	Total Members Dropped	Gain/ Loss Members
2016-2017	0	0	0	77	1	5	8	91	71	20
2017-2018	0	1	-1	67	0	1	3	71	89	-18
2018-2019	0	5	-5	44	0	4	4	52	101	-49
2019-2020	0	0	0	37	0	9	1	47	55	-8
2020-2021	0	0	0	17	0	4	4	25	73	-48
Average	0	1	-1	48	0	5	4	57	78	-21









MBR0065 Page 2 of 2 8/17/2021 9:40:56AM